FERROXCUBE

DATA SHEET

P36/22 P cores and accessories

Supersedes data of September 2004

2008 Sep 01



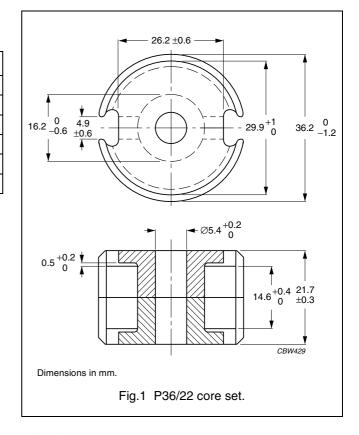
P36/22

P cores and accessories

CORE SETS

Effective core parameters

SYMBOL	PARAMETER	VALUE	UNIT
Σ(I/A)	core factor (C1)	0.264	mm ⁻¹
V _e	effective volume 10700		mm ³
l _e	effective length 53.2		mm
A _e	effective area 202		mm ²
A _{min}	minimum area 172		mm ²
m	mass of set ≈ 54		g



Core sets for general purpose transformers and power applications

Clamping force for A_L measurements, 350 $\pm 50\ N.$

GRADE	A _L (nH)	$\mu_{\mathbf{e}}$	TOTAL AIR GAP (μm)	TYPE NUMBER
3C81	315 ±3%	≈ 66	≈ 970	P36/22-3C81-E315
	400 ±3%	≈ 84	≈ 730	P36/22-3C81-E400
	630 ±3%	≈ 132	≈ 430	P36/22-3C81-A630
	1000 ±3%	≈ 210	≈ 250	P36/22-3C81-A1000
	1600 ±5%	≈ 335	≈ 150	P36/22-3C81-A1600
	10800 ±25%	≈ 2260	≈ 0	P36/22-3C81
3C91 des	10800 ±25%	≈ 2260	≈ 0	P36/22-3C91
3F3	250 ±3%	≈ 52	≈ 1340	P36/22-3F3-E250
	315 ±3%	≈ 66	≈ 970	P36/22-3F3-E315
	400 ±3%	≈ 84	≈ 730	P36/22-3F3-E400
	630 ±3%	≈ 132	≈ 430	P36/22-3F3-A630
	1000 ±3%	≈ 210	≈ 250	P36/22-3F3-A1000
	1600 ±5%	≈ 335	≈ 150	P36/22-3F3-A1600
	7350 ±25%	≈ 1540	≈ 0	P36/22-3F3

P cores and accessories

P36/22

Core sets of high permeability grades

Clamping force for A_L measurements, 350 \pm 50 N.

GRADE	A _L (nH)	μ _e	AIR GAP (μm)	TYPE NUMBER
3E27	17500 ±25%	≈ 3670	≈ 0	P36/22-3E27

Properties of core sets under power conditions

B (mT) at		CORE LOSS (W) at			
GRADE	H = 250 A/m; f = 25 kHz; T = 100 °C	f = 25 kHz; B = 200 mT; T = 100 °C	f = 100 kHz; B = 100 mT; T = 100 °C	f = 100 kHz; B = 200 mT; T = 100 °C	f = 400 kHz; B = 50 mT; T = 100 °C
3C81	≥320	≤ 2.5	_	_	_
3C91	≥315	_	≤ 0.6 ⁽¹⁾	≤ 4.5 ⁽¹⁾	_
3F3	≥315	_	≤ 1.2	_	≤ 2.0

Note

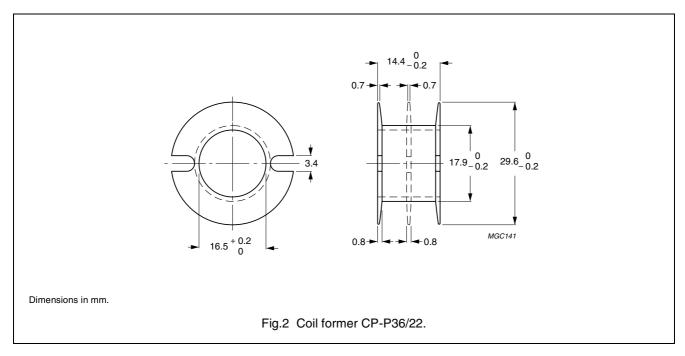
1. Measured at 60 °C.

P cores and accessories

COIL FORMERS

General data for coil former CP-P36/22

PARAMETER	SPECIFICATION
Coil former material	polybutyleneterephtalate (PBT), glass reinforced, flame retardant in accordance with "UL 94V-0"; UL file number E45329 (R)
Maximum operating temperature	155 °C, <i>"IEC 60085"</i> , class F



Winding data and area product for coil former CP-P36/22

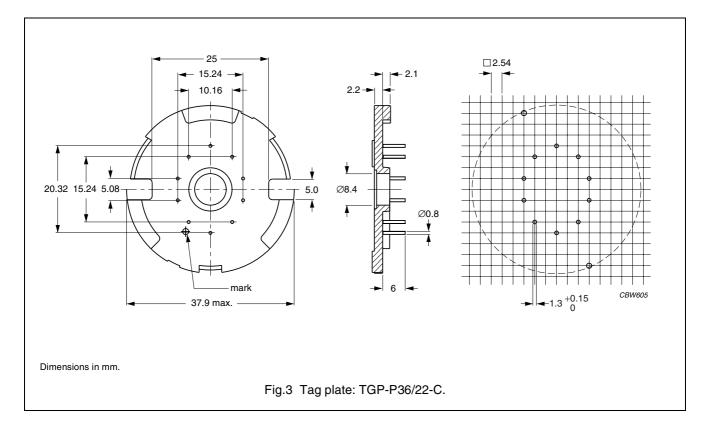
NUMBER OF SECTIONS	WINDING AREA (mm²)	MINIMUM WINDING WIDTH (mm)	AVERAGE LENGTH OF TURN (mm)	AREA PRODUCT Ae x Aw (mm ⁴)	TYPE NUMBER
1	72.4	12.5	74.3	14600	CP-P36/22-1S
2	2 × 33.9	2 × 5.8	74.3	2 x 6850	CP-P36/22-2S
3	3×21.0	3 × 3.6	74.3	3 x 4240	CP-P36/22-3S

P cores and accessories

MOUNTING PARTS

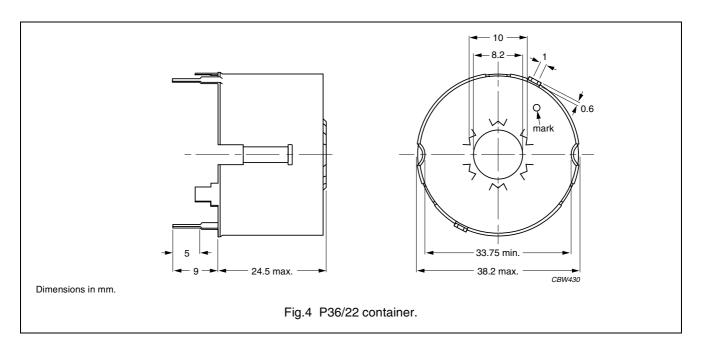
General data and ordering information

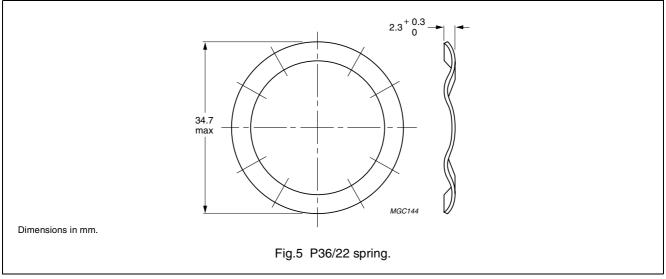
ITEM	REMARKS	FIGURE	TYPE NUMBER
Tag plate	material: phenolformaldehyde (PF), glass reinforced	3	TGP-P36/22-C
	flame retardant: in accordance with "UL 94V-0"; UL file number E41429		
	maximum operating temperature: 180 °C, "IEC 60085", class H		
	pins: copper-tin alloy (CuSn), tin (Sn) plated		
	resistance to soldering heat in accordance with "IEC 60068-2-20", Part 2, Test Tb, method 1B: 350 °C, 3.5 s		
	solderability in accordance with "IEC 60068-2-20", Part 2, Test Ta, method 1: 235 °C, 2 s		
Container	copper-zinc alloy (CuZn), tin (Sn) plated		CON-P36/22
	earth pins: presoldered		
Spring	CrNi-steel		SPR-P36/22
	spring force: ≈350 N when mounted		



P36/22

P cores and accessories





P36/22

DATA SHEET STATUS DEFINITIONS

DATA SHEET STATUS	PRODUCT STATUS	DEFINITIONS
Preliminary specification	Development	This data sheet contains preliminary data. Ferroxcube reserves the right to make changes at any time without notice in order to improve design and supply the best possible product.
Product specification	Production	This data sheet contains final specifications. Ferroxcube reserves the right to make changes at any time without notice in order to improve design and supply the best possible product.

DISCLAIMER

Life support applications — These products are not designed for use in life support appliances, devices, or systems where malfunction of these products can reasonably be expected to result in personal injury. Ferroxcube customers using or selling these products for use in such applications do so at their own risk and agree to fully indemnify Ferroxcube for any damages resulting from such application.

PRODUCT STATUS DEFINITIONS

STATUS	INDICATION	DEFINITION
Prototype	prot	These are products that have been made as development samples for the purposes of technical evaluation only. The data for these types is provisional and is subject to change.
Design-in	des	These products are recommended for new designs.
Preferred		These products are recommended for use in current designs and are available via our sales channels.
Support	sup	These products are not recommended for new designs and may not be available through all of our sales channels. Customers are advised to check for availability.